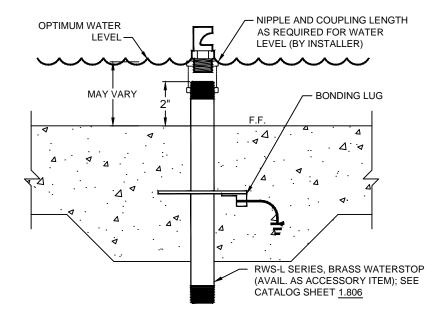
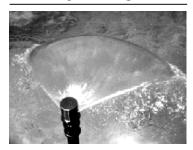


(877) 794-1802



ELEVATION

RAJ-SERIES, FLAT JET NOZZLE



OPER	ATING DATA:
NOISE:	Low
VISIBILITY:	Low
SPLASH/MIST:	Medium
WIND STABILITY _	Low
AERATION QUALIT	Y: Low



3D IMAGE

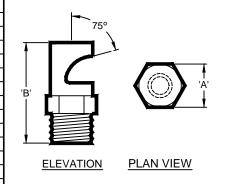
<u>SPECIFICATION DATA</u>: Flat Jet Nozzle; one-piece machined brass construction, natural finish, (M) N.P.T. connection (Swivel assembly available as an accessory).

<u>DESIGN/APPLICATION DATA:</u> Roman Fountains RAJ Series nozzle produces a clear, fan-shaped sheet of water. Nozzle may be mounted in vertical and horizontal positions. Use as accent and perimeter/corner spray.

NOTES: 1. Fine screening at pump, half the diameter of jet orifice or smaller to minimize nozzle clogging is recommended

2. Due to continuing product improvement program, Roman Fountains reserves the right to change the specifications without notice

TECHNICAL AND HYDRAULIC DATA													
	INLET	'A'	'B'	THROW									
MODEL	(N.P.T.)	DIM.	DIM.		2'	4'	6'	8'	10'	12'	14'	16'	
RAJ-050	1/2"	7/8"	2"	GPM	3	4	5						
				HEAD	4'	5'	8'						
				SPREAD	2'	5'	8'						
				HEIGHT	7"	11"	20"						
RAJ-075	3/4"	1-1/2"	2-9/16"	GPM	5	9	10	12	14				
				HEAD	4'	6'	8'	9'	11'				
				SPREAD	5	7'	9'	11'	14'				
				HEIGHT	7"	11"	18"	24"	29"				
RAJ-100	1"	1-7/8"	3-5/8"	GPM	10	17	23	27	30	35	38	41	
				HEAD	4'	5'	7'	9'	11'	13'	16'	19'	
				SPREAD	7'	8'	10'	12'	14'	16'	18'	20'	
				HEIGHT	7"	10"	16"	22"	26"	30"	33"	36"	



1.705

© COPYRIGHT 2019 ROMAN FOUNTAINS ALL RIGHTS RESERVED

www.romanfountains.com

ITEM#____

QTY.____

R0_08-14-18