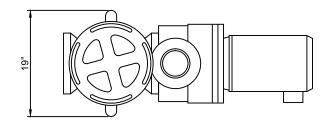
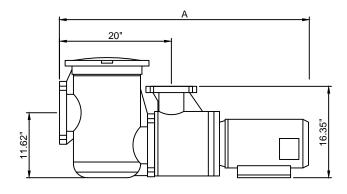


(877) 794-1802

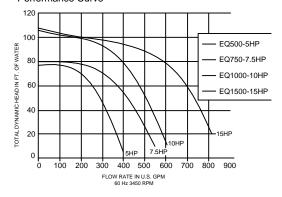




## REQK SERIES LARGE CAPACITY SELF-PRIMING PUMP



EQ Series Commercial Pump Performance Curve



TECHNICAL AND HYDRAULIC DATA					
MODEL NO.	HP	POWER	CYCLE	PHASE	DIM 'A"
REQK-500	5	208-230/460	60/50	3	40.09"
REQ-500	5	230	60/50	1	43.59"
REQK-750	7.5	208-230/460	60/50	3	41.56"
REQ-750	7.5	230	60/50	1	44.59"
REQ-1000	10	230	60/50	1	46.29"
REQK-1000	10	208-230/460	60/50	3	43.29"
REQK-1500	15	208-230/460	60/50	3	43.29"

NOTE: PERFORMANCE CURVES BASED ON 3,450 RPM IMPELLER SPEED

<u>SPECIFICATION DATA</u>: Large Capacity Self-Priming Pump; commercial grade non-corrosive plastic, end suction, leakless mechanical shaft seal with carbon-ceramic face, extra close coupled design, removable mineral reinforced polypropylene basket, PPO resin body with polycarbonate resin thermoplastic cover. Clear Cam and Ramp lid for quick opening. Motor shall be \_\_\_\_\_ HP, 480V, 60 cycle, 3-phase, open drip proof (ODP) motor, 3,450 RPM, standard 6" x 4" flanged connections.

NOTES: 1. Maximum suction lift 6 ft. above lowest pool water level; suction side of pump may require a separate check or foot valve for self-priming applications (By Installer).

2. Due to our continuing product improvement program, Roman Fountains reserves the right to change the specifications without notice.

COPYRIGHT 2019 ROMAN FOUNTAINS ALL RIGHTS RESERVED www.romanfountains.com

ITEM#\_\_\_\_\_

QTY

